

Ronald Browder, Director of Environmental Health Phone: (510) 567-6777 Fax: (510) 337-9135

REQUIREMENTS FOR MOBILE FOOD FACILITY PLANS

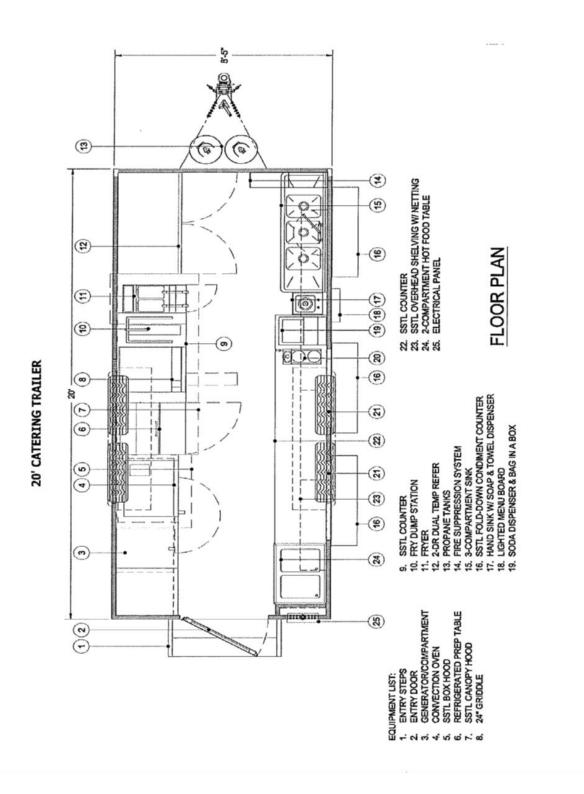
- SUBMIT 2 SETS OF PLANS IN ACCORDANCE WITH THIS CHECK LIST
- COMPLETE PAGE ONE OF THE MOBILE FOOD FACILITY APPLICATION WITH PLAN CHECK FEE PAYMENT https://www.acgov.org/aceh/food/mffc-application.pdf

Applicant Name (Last Name, First Name)	Business Name:
Cell Phone:	Alternative Phone:
Email Address:	Fax:
Street Address:	City, State, Zip code:
New Construction Remodel	Enclosed Unenclosed
Type of Mobile Food Facility	
Mobile Food Preparation Truck/Trailer	□ Limited Cooking Cart (4 Sinks) □ Cart (1 Hand Sink)
Manufacturer Name	Cell Phone:
Alternative Phone:	Email Address:
Manufacturer Address:	
Street Address	City State ZIP
 Submit the following plan pages prior to construction: (Drawn to scale of ½ in = 1 ft on min 8" x 11" size page): Floor plan - (using a numbered system see example on page 3) show all equipment, sinks, ovens, hood, exits, counter tops, shelving, mechanical refrigeration, doors and windows. Finish schedule - describe materials used for constructing the finish for walls, floors, and ceiling Plumbing plan - show by a number system, the potable and waste water system to include drain lines, hot and cold water, location of tanks, heater, pumps, propane Elevation plan - show the exterior top, side and rear of the vehicle with dimensions. Interior elevations to show legs, coving, curbs, shelves and cabinets Hood Plan - show location of variable speed exhaust fan, grease cup, baffle filters and cooking equipment Submit - a menu and standard operating procedures for cleaning and sanitizing and food handling Submit - manufacturer specification sheets for all equipment 	
 Construction: Please refer to the construction guidelines for mobile food facilities. Contact graham.phuvanat@acgov.org_for a copy All construction is to be done in accordance with the approved plan. CALCODE 114380 All appliances must meet with ANSI standards. CALCODE 114130 Once plans are approved and construction is complete, prior to receiving an Environmental Health Permit, all special purpose commercial modular units are required to pass an inspection conducted by the Department of Housing and Community Development (HCD), http://www.hcd.ca.gov/contact.html. CALCODE 114294 	

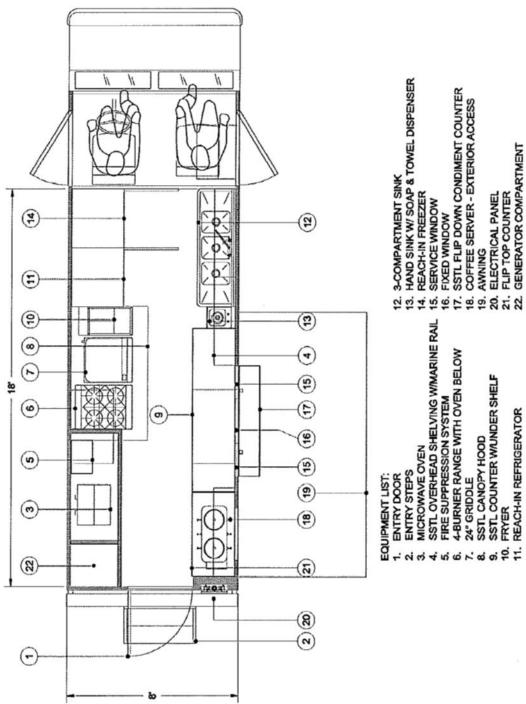


APPENDIX NOTE

The following appendices are for illustration only. The samples are not to scale and are not to be copied as approved documents or submitted as original plans.



18' DISASTER RELIEF STEP VAN



- ENTRY DOOR
- ÷
- ENTRY STEPS N
- 8 4 5 6 K 8 6 7 F
- MICROWAVE OVEN SSTL OVERHEAD SHELVING WIMARINE RAIL FIRE SUPPRESSION SYSTEM 4-BURNER RANGE WITH OVEN BELOW

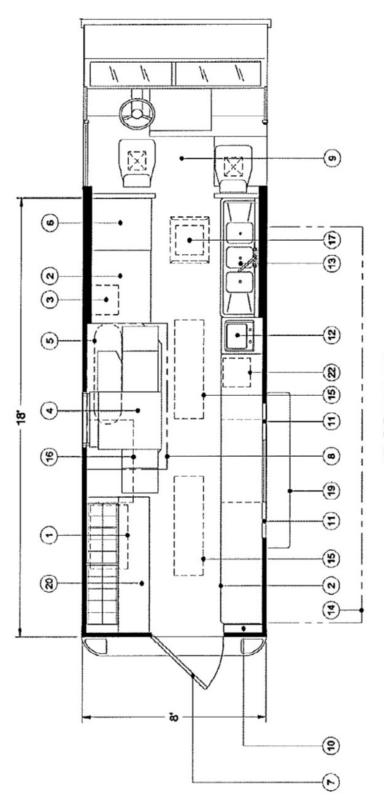
SSTL CANOPY HOOD SSTL COUNTER WAUNDER SHELF

24" GRIDDLE

REACH-IN REFRIGERATOR

FRYER

18' PIZZA STEP VAN



FLOOR PLAN

- EQUIPMENT LIST: 1. GENERATOR COMPARTMENT 2. STAINLESS STEEL COUNTER 3. WATER HEATER 6 GAL 4. PIZZA OVEN 5. LP TANK UNDERCARRIAGE 6. REACH-IN FREEZER 7. ENTRY DOOR 8. SS EXHAUST HOOD 1500 CFM 9. CAB 10. ELECTRICAL PANEL 11. SERVICE WINDOW

3 COMPARTMENT SINK 16" AWNING

HAND SINK

WHEEL WELL

LIGHTS

ROOF MOUNTED A/C UNIT STAINLESS STEEL WALL STAINLESS STEEL CONDIMENT COUNTER

SOAP AND TOWEL DISPENSER

MAKE TABLE

MAKE UP AIR 1200 CFM

- LP TANK UNDERCARRIAGE REACH-IN FREEZER ENTRY DOOR SS EXHAUST HOOD 1500 CFM